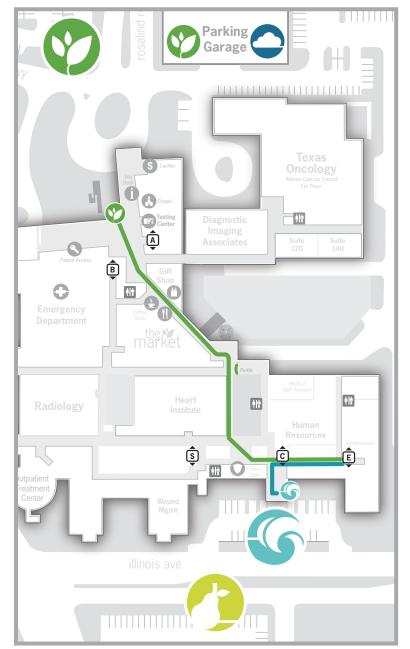
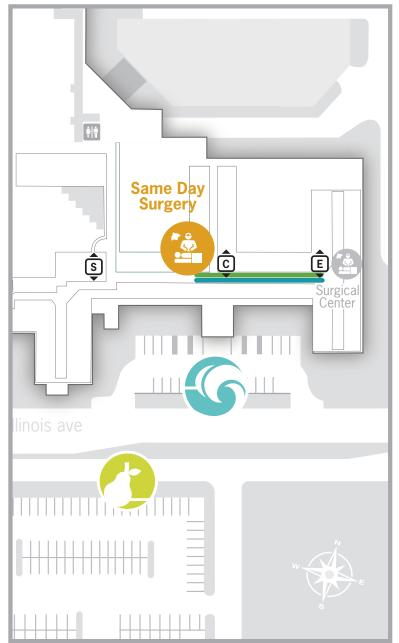
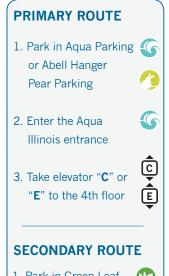
1ST FLOOR



4TH FLOOR



1ST FLOOR



- 1. Park in Green Leaf parking
- 2. Enter the Green Main Entrance
- 3. Follow Green Path and C take elevator "C" or "E" to the 4th floor

0

4TH FLOOR

PRIMARY AND SECONDARY ROUTES

1. Turn right and follow hallway to the Same Day Surgery

MIDLAND HEALTH WAYFINDING MAP

SAME DAY SURGERY LOCATED ON THE 4TH FLOOR